

**FUND FACT SHEET** 

# Allianz Syariah Rupiah Balanced Class B Fund

March 2023

### **BLOOMBERG: AZSRBLB IJ**

# **Investment Objective**

The objective of this fund is to provide maximum long term investment vield.

## **Investment Strategy: Balanced**

To achieve the investment objectives, this fund shall be invested with a target of 25%-50% in sharia based money market and fixed income instruments, and 50%-75% in the sharia based equity instruments in accordance to OJK's decision.

### **Return Performance**

Last 1-year Period		N/A
Best Month	Mar-23	-0.96%
Worst Month	Mar-23	-0.96%

### Portfolio Breakdown

71.73% Sharia Equity Sharia Money Market 0.56%

**Top 10 Holding** (in Alphabetical Order)

Adaro Energy Indofood CBP Sukses Makmur Kalbe Farma PBS012 8.875% 11/15/2031 PBS017 6.125% 10/15/25 PBS026 6.625% 15/10/24 Semen Indonesia Persero

Telekomunikasi Indonesia Unilever Indonesia

**United Tractors** is no investment on related parties

# Industry Sector

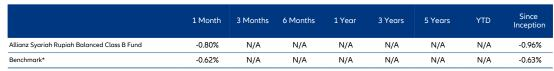
madsily sector	
Government	26.51%
Infrastructure	17.96%
Basic Industry	14.85%
Consumer Non-Cyclical	12.34%
Health	10.34%
Energy	8.13%
Industry	6.03%
Consumer Cyclical	2.17%
Finance	1 68%

# **Key Fund Facts**

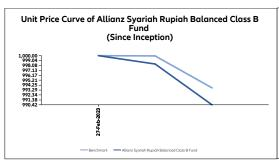
IDR 0.35 Fund Size (in bn IDR) Risk Level Moderate 27 Feb 2023 Launch Date Launch Date NAV Price IDR 1,000.00 Pricing Frequency Investment Management 2.00% p.a. Custodian Bank Name Bank HSBC Indonesia Total Unit 356,754.8781

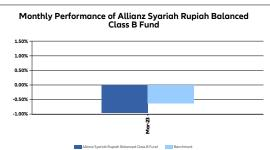
Price per Unit	
(As of Mar 31, 2023)	IDR

Managed by	PT. Asuransi Allianz Life
	Indonesia



\*25% IBPA Govt Sukuk Index (IGSIX) & 75% Jakarta Islamic Index (JII)





# **Manager Commentary**

Central Bureau Statistics of Indonesia (BPS) announced Mar 2023 inflation at +0.18% mom (vs consensus inflation +0.28%, +0.16% in Feb 2023). On yearly Central Bureau Statistics of indonesia (BPS) announced Mar 2023 initiation at 40.18% mom (vs consensus initiation 40.28%, 40.10% in Feb 2023). On yearly basis, inflation was grinted at +2.94% yoy (vs consensus inflation +3.03%, 43.09% in Feb 2023). The lower inflation was printed at +2.94% yoy (vs consensus inflation +3.03%, +3.09% in Feb 2023). The lower inflation was contributed by the lower core inflation and inflation of volatile food group. The BI Board of Governors agreed on 15-16 Mar 2023 to hold the BI 7-Day Reverse Repo Rate at 5.75% and also hold the Deposit Facility (DF) and Lending Facility (LF) rates at 5.00% and 6.50%, respectively. In total, Bank Indonesia had increased their benchmark rate by 2259bs up to Jan 2023. This decision for this policy is as front loaded, pre-emptive and forward-looking movement to lower the expectation inflation and to ensure the core inflation back to their target level at 3±1% on 1H 2023. Mr Perry Warjiyo mentioned that the latest rate hike was sufficient to bring the inflation back to their target. Rupiah appreciation against USD by +1.73% from 15,240 at end of February 2023 to 14,977 at end of March 2023. The appreciation of Rupiah was impacted by inflow of foreign investor from Indonesia's bond market and the FED start to slowing down hike FED's Fund Rate. Indonesia's trade balance recorded surplus amounting to USD +5,480mn in Feb 2023 vs previous month surplus USD +3,870mn in Jan 2023. The higher trade surplus was impacted the increment of O&G export by +19% YoY in Feb 2023. Non-oil and gas trade balance in Feb 2023 recorded surplus USD +6,697mn, which was higher than the previous month that recorded trade surplus amounting to USD +5,289mn in Jan 2023. Meanwhile, oil and gas trade balance still recorded deficit to USD -1,220mn in Feb 2023, which was lower than the deficit in Jan 2023. amounting to USD -1,419mn. Indonesia's official reserve assets position amassed USD 145.2billion as of end March 2023, increased from USD 140.3billion as of end February 2023. The increment was impacted by the issuance of government foreign loan withdrawal as well as tax & service receipts.

IDR Government bond yields closed lower across all the curves in line with offshore inflow. The positive sentiments due to the expectation of the Fed will less IDR Government bond yields closed lower across all the curves in line with offshore inflow. The positive sentiments due to the expectation of the Fed will less hawkish post hike +25 bps at 21-22 March 2023 as need to stabilize the liquidity condition regarding the global banking crisis concern. Offshore accounts increased their holding by IDR +14.21tn in Mar 2023 (+1.77% MoM), from IDR 804.32tn as of 28 Feb 2023 to IDR 818.53 which brought their holding to 14.89% of total outstanding tradable government bond (from 14.79% in the previous month). The 5Y yield Mar 2023 ended -20bps lower to +6.39%(vs +6.59% in Feb 2023), 15Y tenor ended -11bps lower to +7.03% (vs +7.14% in Feb 2023) and 20Y tenor ended -11bps lower to +7.03% (vs +7.14% in Feb 2023).

The JAKISL Index ended the month lower at 571.71 (-1.09% MoM). Market laggards were SMGR, BRPT, CPIN, PGAS, and INDF as they fell -12.80%, -11.76%, -7.16%, -11.82% and -4.25% MoM respectively. Global equities posted strong rebound in March as recent Silicon Valley Bank (SVB) and Credit Suisse (CS) collapse resulted in market pricing in less aggressive Fed guidance going forward. The FOMC hiked rates 25bps to 4.75-5% in March as expected but latest Fed statement suggest a more dovish tone with consensus expecting the Fed to start its rate-cut plan as soon as late 2023 following the recent stress development in the US banking system. Domestically in Indonesia the JII lagged its peers in March as current slowdown in the developed market economic growth is putting pressure towards energy and metals prices, which Indonesia has been benefitting from. Sector wise, the Basic Materials Sector was the worst performing sector during the month, declining -4.78% MoM. Ticker wise, SMGR (Semen Indonesia) and BRPT (Barito Pacific) were the laggards, depreciating -12.80 and -11.76% MoM respectively. This was followed by the Consumer Non-Cyclicals Sector which dropped -1.41% MoM. Ticker wise, CPIN (Charoen Pokphand) and INDF (Indofood Sukses Makmur) posted -7.16% and -4.25% MoM losses respectively. On the other hand, the best sector during the month was the Energy Sector, which recorded a gain of 0.12% MoM. Ticker wise, UNTR (United Tractor) and ITMG (Indotambang Megah) were the movers which rose 4.30% and 5.91% MoM respectively.

# **About Allianz Indonesia**

PT Asuransi Allianz Life Indonesia is a financial service institution licensed and supervised by the Otoritas Jasa Keuangan (OJK) according to POJK 6/2022 which was founded in 1996 and is part of Allianz Asia Pacific which has been present in the region since 1910. Allianz Group is a leading insurance company and asset manager in the world with over 129 years of experience and provides a variety of personal and corporate insurance services, ranging from property, life and health insurance to credit insurance and business insurance services globally.

Allianz Syariah Rupiah Balanced Class B is unit linked fund offered by PT Asuransi Allianz Life Indonesia (Allianz). This fact sheet is prepared by Allianz. The information presented is for informational use only. The performance of the fund is not guaranteed and the value of the units and the income from them may increase or decrease. PAST RETURNS AND ANY FORECAST ARE NOT NECESSARILY A GUIDET OF LOTURE PERFORMANCE. Allianz does not warront or make any representations regarding the use or the results of the use of the figures generated in terms of their correctness, accuracy, reliability, or otherwise. You are advised to seek your financial consultant before making any investment.