# SMARTWEALTH EQUITY INFRASTRUCTURE FUND July 2021

#### **BLOOMBERG: AZRPINF IJ**

## **Investment Objective**

The objective of this fund is to provide maximum long term investment yield.

# **Investment Strategy**

To achieve the investment objective, this fund shall be invested 0 - 20% in short-term instruments (such as deposits, SBI, SPN, and / or money market mutual funds) and 80 - 100% in equity instruments in the Infrastructure sector (either directly through stocks and / or through equity mutual funds).

#### **Return Performance**

Last 1-year Period		39.91%
Best Month	Nov-20	14.33%
Worst Month	Mar-20	-20.33%

#### Portfolio Breakdown

87.24%
1.33%
11.43%

## **Top Five Stocks Holding**

Bank Central Asia	11.34%
Sarana MeditamaMetropolitan	10.60%
Bank Rakyat Indonesia	9.88%
Tower Bersama Infrastruct	9.57%
Telekomunikasi Indonesia	6.37%

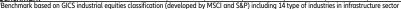
## **Key Fund Facts**

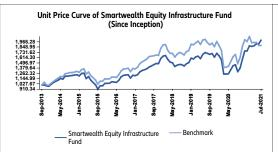
Fund Size (in bn IDR)	IDR 403.29
Risk Profile	Aggressive
Launch Date	27 Sep 2013
Fund Currency	Indonesian Rupiah
Pricing Frequency	Daily
Bid-Offer Spread	5.00%
Management Fee	2.00% p.a.
Custodian Bank Name	Bank HSBC Indonesia
Total Unit	211,974,111.3959

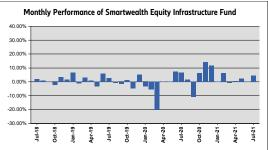
Price per Unit		Bid	Offer		
	(As of Jul 30, 2021)	IDR 1,902.53	IDR 2,002.66		

Managed by PT. Asuransi Allianz Life Indonesia

	1 Month	3 Months	6 Months	1 Year	3 Years	YTD	Since Inception
Smartwealth Equity Infrastructure Fund	4.30%	6.69%	13.67%	39.91%	38.67%	13.79%	100.27%
Benchmark*	0.00%	-3.37%	-4.42%	15.42%	11.71%	-6.37%	88.42%
+Dandard Land - CICC industrial and ities also if out to AMCCI and CODY industrial and industrial in information and an extension of industrial and industrial and its analysis of industr							







#### **Manager Commentary**

Central Bureau Statistics of Indonesia (BPS) announced July 2021 inflation at +0.08% mom (vs consensus inflation +0.01%, -0.16% on June 2021). On yearly basis, inflation was +1.52% yoy (vs consensus inflation +1.47%, +1.33% on June 2021). Core inflation was printed at +1.40% yoy (vs consensus inflation +1.43%, +1.49% on June 2021). The higher July inflation was contributed by the administered price group which was impacted by the higher tobacco price, and also volatile food group which was caused by the lower supply of several goods on the back of harvest time. The BI Board of Governors agreed on 21-22 July 2021 to hold the BI 7-Day Reverse Repo Rate to be 3.50%, and also hold the Deposit Facility (DF) and Lending Facility (LF) rates to be 2.75% and 4.25%, respectively. This policy is to maintain Rupiah stability in the middle of global uncertainty and also the lower inflation. Rupiah appreciated against USD by +0.55% from 14,542 at end of June 2021 to 14,462 at end of July 2021. Indonesia's trade balance recorded surplus amounting to USD +1,316mn in June 2021 vs previous month surplus USD +2,360mn. The lower of trade surplus was affected by the better growth of import number, especially non-oil and gas sector (capital goods imports), however the growth of gos export number also showed improvement on the back of higher global oil price. Non-oil and gas trade balance in June 2021 recorded surplus USD +2,382mn, which was lower than the previous month that recorded trade surplus amounting to USD +3,485mn. Meanwhile, oil and gas trade balance in June 2021 recorded deficit to USD -1,066mn in June 2021, which was lower than the deficit on May 2021 amounting to USD +1,125mn. Indonesia's economy grew by +7.07% YoY in Q2 2021 (vs previous -0.74% on Q1 2021), and +3.31% QoQ (vs previous -0.96% on Q1 2021). The better YoY growth was mainly caused by the low base effect which last year GDP contracted by -5.32% YoY. In terms of business sector, the positive growth was happened on all of sectors, especially Manufacturing Sec

The JCI ended the month higher at 6,070.04 (+1.41% MoM). Market movers were ARTO, BBHI, POLL, EMTK, and BRIS as they rose 31.74%, 126.43%, 128.57%, 10.00% and 14.35% MoM respectively. Global equity markets movement during the month of July was mixed, on the back of the spread of COVID delta variants spreads sparking lockdowns and hence concerns over slower economic recovery trajectory. US equities recorded its new highs in July due to strong 2021 GDP growth as well as better than expected 2Q21 corporate earnings. Equities within Asia however, were pulling back as China's regulators intervened on the tech sector. As such, the return gap between DM and EM equity market since the start of 2021 has continued to widen. Locally, Indonesia's economic activity is set to improve after several encouraging leading indicators such as property pre-sales numbers, cement volumes as well as retail sales are on the rise. Daily Covid cases in Indonesia reached a new high at 56k cases/day in mid-July (from 20k/day in June) which triggered the government to impose strict mobility restrictions. Despite the new restrictions will result in a reduction in mobility and slower economic activity within the next 1-2 months, increased number of daily testing and vaccination doses should help to reduce growing new infections going forward and help fuel economic activity over the longer term. Valuation wise, despite its fair valuation of 17.2x FY21 P/E at the moment, the interest towards Indonesia equity market has improved on the back of upcoming tech IPOs. Sector wise, the Technology Sector was the best performing sector during the month, gaining 9.62% MoM. Ticker wise, TFAS (Telefast Indonesia) and DMMX (Digital Mediatama Maxima) were the movers, appreciating 99.14% and 98.73% MoM respectively. This was followed by the Consumer Cyclicals Sector which rallied 8.21% MoM. Ticker wise, ABBA (Mahaka Media) and MASA (Multistrada Arah Sarana) posted 152.10% and 102.34% MoM gains respectively. On the other hand, the worst sector during the month

# About Allianz Indonesia

PT Asuransi Allianz Life Indonesia was founded in 1996 and is part of Allianz Asia Pacific which has been present in the region since 1910. Allianz Group is a leading insurance company and asset manager in the world with over 129 years of experience and provides a variety of personal and insurance services, companies, ranging from property, life and health insurance to credit insurance and business insurance services globally.

## Disclaime

The contraction of the contracti

