# **SMARTWEALTH EQUITY INDOCONSUMER FUND**

# December 2020

## **BLOOMBERG: AZRPCON:IJ**

## **Investment Objective**

The objective of this fund is to provide maximum long term investment yield.

## **Investment Strategy**

To achieve the investment objective, this fund shall be invested 0 - 20% in short-term instruments (such as deposits, SBI, SPN, and / or money market mutual funds) and 80 - 100% in equity instruments in the consumer sector (either directly through stocks and / or through equity mutual funds).

### **Return Performance**

Last 1-year Period		-10.51%
Best Month	Feb-16	9.38%
Worst Month	Feb-20	-12.45%

## Portfolio Breakdown

Equity	92.50%
Mutual Funds - Equities	4.55%
Cash/Deposit	2.95%

## Top Five Stocks Holding

Unilever Indonesia	20.90%
Astra International	17.44%
Hanjaya Mandala Sampoerna	11.22%
Indofood CBP Sukses Makmur	8.43%
Gudang Garam	5.92%

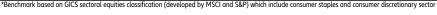
## **Key Fund Facts**

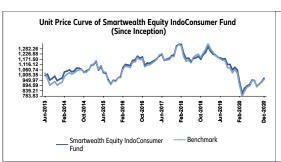
Fund Size (in bn IDR)	IDR 37.70
Risk Profile	Aggressive
Launch Date	17 Jun 2013
Fund Currency	Indonesian Rupiah
Pricing Frequency	Daily
Bid-Offer Spread	5.00%
Management Fee	2.00% p.a.
Custodian Bank Name	Bank HSBC Indonesia
Total Unit	40,791,575.7509

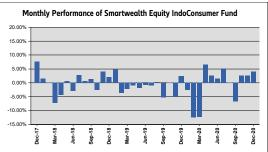
Price per Unit	Bid	Offer	
(As of Dec 30, 2020)	IDR 924.15	IDR 972.79	

Managed by PT. Asuransi Allianz Life Indonesia

	1 Month	3 Months	6 Months	1 Year	3 Years	YTD	Since Inception
Smartwealth Equity IndoConsumer Fund	4.07%	9.67%	7.54%	-10.51%	-25.81%	-10.51%	-2.72%
Benchmark*	3.06%	8.65%	7.60%	-9.93%	-26.25%	-9.93%	-4.06%







### **Manager Commentary**

Central Bureau Statistics of Indonesia (BPS) announced December 2020 inflation at +0.45% mom (vs consensus inflation +0.37%, +0.28% in Nov 2020). On yearly basis, inflation was +1.68% yoy (vs consensus inflation +1.61%, +1.57% in Nov 2020). Core inflation was printed at +1.60% yoy (vs consensus inflation +1.67%, +1.67% in Nov 2020). The increment of inflation is only contributed by the inflation on food, beverage and tobacco group, while there was still weak demand on other group which was impacted by lower of purchasing power, affected to the lower core inflation. The BI Board of Governors agreed on 16-17 December 2020 to hold the BI 7-Day Reverse Repo Rate at 3.75%, and also hold the Deposit Facility (DF) and Lending Facility (LF) rates at 3.00% and 4.50%, respectively. This policy was in line with the inflation expectation remain low, maintain external stability, and to accelerate the economic recovery. Rupiah appreciated by +0.16% from 14,128 at end of November 2020 to 14,105 at end of December 2020. Indonesia's trade balance recorded surplus amounting to USD +2,612mn in Nov 2020 vs previous month surplus USD +3,607mn. The increment of CPO prices is still be the main contributor to the higher export rumber. The other reason is the increment of export volume of iron & steet to China. Non-oil and gas trade balance in Nov 2020 recorded surplus USD +2,935mn, which was lower than the previous month that recorded trade surplus amounting to USD +4,057mn. Meanwhile, oil and gas trade balance still recorded deficit to USD -323mn in Nov 2020, which was lower than the deficit on Oct 2020 amounting to USD +450mn.

The JCI ended the month higher at 5,979.07 (+6.53% MoM). Market movers were BBCA, EMTK, ISAT, ANTM, and ASII as they rose 9.11%, 68.17%, 129.55%, 69% and 13.68% MoM respectively. Global equity markets continued its strong rally in December, which was mostly driven by a combination of US's stimulus approval, Brexit deal and also strong efficacy rate reported by various leading vaccine producers. Despite a record of high hospitalizations and the discovery of a new virus strain, market seems to be pricing in the recovery ahead within the global economy as several countries have started its vaccination program given the promising results reported by the vaccine companies. On the domestic front, US stimulus and vaccine development news flows supported EM markets, including Indonesia. Positive development on Indonesia's SWF and well-organized government vaccine roadmap brought investors' optimism to the market as well. All in all, 2020 became a solid year for major stock markets, despite the pandemic, while most of the EM equities recorded small losses for the year after strong recoveries in the past few months. Sector wise, the Mining Sector was the best performing sector during the month, gaining 14.42% MoM. Ticker wise, APEX (Apexindo Pratama Duta PT) and ANTM (Aneka Tambang Persero) were the movers, appreciating 148.48% and 69% MoM respectively. This was followed by the Agriculture Sector which rallied 13.73% MoM. Ticker wise, SSMS (Sawit Sumbermas Sarana) and SMAR (Sinar Mas Agro Resources & Technology) posted 81.16% and 31.75% MoM gains respectively. On the other hand, the worst sector during the month was the Consumer Sector, which recorded a decline of 0.4% MoM. Ticker wise, KICI (Kedaung Indah Can) and SKLT (Sekar Laut) were the laggards which fell 14.52% and 9.28% MoM respectively.

## About Allianz Indonesia

PT Asuransi Allianz Life Indonesia was founded in 1996 and is part of Allianz Asia Pacific which has been present in the region since 1910. Allianz Group is a leading insurance company and asset manager in the world with over 129 years of experience and provides a variety of personal and insurance services, companies, ranging from property, life and health insurance to credit insurance and business insurance services globally.

## Disclaimer

Snortwealth Equity IndoConsumer Fund is unit Inlock fund offered by PT. Assurand Allianz. Use Indonesia (Allianz). This foot sheet is prepared by Allianz. The information presented is for informational use only. The performance of the fund is not guaranteed and the value of the units and this incomplete of the units and the units of the units and the units of the units and the units of the units of the units and the units of the units of the units and the units of the units of the units and the units of the units of the units and the units and the units of the units and units and units of the units and units of t

