SMARTWEALTH EQUITY INDOGLOBAL FUND April 2021

BLOOMBERG: AZRPGLB IJ

Investment Objective

The objective of this fund is to provide maximum long term investment yield.

Investment Strategy

To achieve the investment objective, this fund shall be invested 80 - 100% in equity instruments (directly through stocks and / or through equity mutual funds) and 0 - 20% in short-term instruments (such as deposits). Furthermore, the fund shall be invested in equity instruments in the Global region (directly through stocks or equity mutual funds), not exceeding 20% of the portfolio at any given time.

Return Performance

Last 1-year Period		36.59%
Best Month	Nov-20	8.64%
Worst Month	Mar-20	-15.18%

Portfolio Breakdown

73.91%
19.68%
6.41%

Top Five Stocks Holding

Bank Central Asia	9.36%
Bank Rakyat Indonesia	6.04%
Telekomunikasi Indonesia	4.02%
Elang Mahkota Teknologi	3.77%
Bank Jago	3.50%
=	

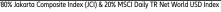
Kev Fund Facts

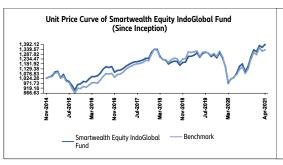
Fund Size (in bn IDR)	IDR 22.58
Risk Profile	Aggressive
Launch Date	07 Nov 2014
Fund Currency	Indonesian Rupiah
Pricing Frequency	Daily
Bid-Offer Spread	5.00%
Management Fee	2.00% p.a.
Custodian Bank Name	Bank HSBC Indonesia
Total Unit	17,072,281.6374

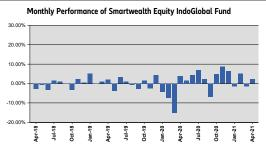
Price per Unit		Bid	Offer	
	(As of Apr 30, 2021)	IDR 1,322.51	IDR 1,392.12	

Managed by PT. Asuransi Allianz Life Indonesia

	1 Month	3 Months	6 Months	1 Year	3 Years	YTD	Since Inception
Smartwealth Equity IndoGlobal Fund	2.30%	5.90%	20.65%	36.59%	13.22%	4.44%	39.21%
Benchmark*	1.07%	4.02%	18.45%	30.75%	8.72%	2.22%	33.44%
+000/ Indicate Commonity Indicate (ICI) 0, 200/ MCCI Daily TD Not World LICD Indicate							







Manager Commentary

Central Bureau Statistics of Indonesia (BPS) announced April 2021 inflation at +0.13% mom (vs consensus inflation +0.17%, +0.08% on March 2021). On yearly basis, inflation was +1.42% yoy (vs consensus inflation +1.50%, +1.37% on March 2021). Core inflation was printed at +1.18% yoy (vs consensus inflation +1.24%, +1.21% on March 2021). The higher monthly inflation was caused by the higher core inflation which was affected by the higher global gold price, and the higher inflation on administered price group which was impacted by the implementation of tobacco excise that affected to cigarette prices. The BI Board of Governors agreed on 19-20 April 2021 to hold the BI 7-Day Reverse Repo Rate to be 3.50%, and also hold the Deposit Facility (DF) and Lending Facility (LF) rates to be 2.75% and 4.25%, respectively. This policy is to maintain Rupiah stability in the middle of global uncertainty and also the lower inflation. Rupiah appreciated against USD by +0.82% from 14,572 at end of March 2021 to 14,453 at end of April 2021. Indonesia's trade balance recorded surplus amounting to USD +1,560mn in March 2021 vs previous month surplus USD +2,010mn. The lower trade surplus was caused by the increment of gas import number on March 2021 as well as the imports of machineries. However, the export on non-oil and gas also has higher growth by +21.1% MoM on the back of higher CPO export to China and India. Non-oil and gas trade balance in March 2021 recorded surplus USD +2,941mn, which was higher than the previous month that recorded trade surplus amounting to USD +2,445mn. Meanwhile, oil and gas trade balance still recorded deficit to USD -1,373mn in March 2021, which was higher than the deficit on Feb 2021 amounting to USD -443mn. Indonesia's economy experienced contraction as -0.74% yoy in 1Q 2021 (vs previous -2.19%, consensus -0.65%), and -0.96% gog (vs previous -0.42%, consensus -0.85%). The Indonesia's economic recovery continued from the fourth quarter 2020 which was showed by the narrowed contraction yearly and quarterly. The narrowed contraction was supported by the lower contraction on gross fixed capital formation growth which mean the better performance in investment as well as the lower contraction on household consumption growth. Gross fixed capital formation contracted by -0.23% YoY (vs previous -6.15% YoY), while the household consumption contracted by -2.23% YoY (vs previous -3.61% YoY). Indonesia's official foreign reserve as of April 2021 was at USD 138.8 billion, higher than March 2021 number at USD 137.1 billion due to foreign inflow.

The JCI ended the month higher at 5,995.62 (+0.17% MoM). Market movers were BBCA, TBIG, MDKA, SILO, and ASII as they rose 3.06%, 34.78%, 21.86%, 71.3% and 4.27% MoM respectively. Global equity market continued to remain positive in April driven by strong reported U.S. 1Q21 GDP growth, retail sales as well as faster global trade activity. The IMF upgraded its 2021 world growth forecast to 6% (from 5.5% in Jan-21) following several consecutive strong global economic data in 2021. On the treasuries front, market seems to have partially priced in faster US inflation pick-up as the 10 year bond yields started to stabilize within the 1.6% yield level. Despite the strong economic recovery in the US and other developed nations, volatility remains on the rise in April as global COVID-19 infection rates jumped to alltime high, driven by surge in cases in developing countries such as India and Brazil, which had resulted in other nations imposing new travel restrictions. Within the Indonesian equity market, several leading economic indicators have started to improve, such as cement, property and auto sales which posted notable YoY growth in 1Q21. New daily Covid-19 cases in Indonesia statistically has declined from its peak with the government imposing several health measures and creating area cluster and restricting movements in and out of the clusters during the upcoming Eid-Al Fitri holidays. Such measures will help new case statistics to stabilize at 5-6k/day with infection rate of 10%. That said, there is a growing concern on the IDR stability in the near term as dividend repatriation is anticipated in the coming months. Sector wise, the Agriculture Sector was the best performing sector during the month, gaining 13.66% MoM. Ticker wise, SIMP (Salim Ivomas Pratama) and SMAR (Sinar Mas Agro Resources & Technology) were the movers, appreciating 17.35% and 11.55% MoM respectively. This was followed by the Mining Sector which rallied 9.87% MoM. Ticker wise, APEX (Apexindo Pratama Duta PT) and MDKA (Merdeka Copper Gold) posted 66.67% and 21.86% MoM gains respectively. On the other hand, the worst sector during the month was the Consumer Sector, which recorded a decline of 4.24% MoM. Ticker wise, ALTO (Tri Banyan Tirta) and UNVR (Unilever Indonesia) were the laggards which fell 10% and 8.75% MoM respectively.

About Allianz Indonesia

PT Asuransi Allianz Life Indonesia was founded in 1996 and is part of Allianz Asia Pacific which has been present in the region since 1910. Allianz Group is a leading insurance company and asset manager in the world with over 129 years of experience and provides a variety of personal and insurance services. companies, ranging from property, life and health insurance to credit insurance and business insurance services globally.

th Equity IndoGlobal Fund is unit linked fund affered by PT. Asuransi Allianz Life Indonesia (Allianz). This foot sheet is prepared by Allianz. The information presented is for informational use only. The performance of the fund is not guaranteed and the value of the units and the International Programs of the second of th

